

# **ARC-SGBC2805S** 19V-40V Input 15W output DC/DC converters Space application

## Design

ARC-SGBC2800S and ARC-

**SGBC2800D** isolated DC/DC converter series is a design, based on European components, made to keep robust performance in the harsh space environment.

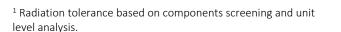
The design complies with the derating rules specified in ECSS-Q-ST-30-11C, up to 75°C.

The converter is switching at a fix frequency, in the range 350kHz-400khz, and take the advantages of a magnetic feedback (no optocoupler used) resulting in high radiation tolerance levels.

The metal baseplate is designed to dissipate the power reducing the temperature stress on junctions of silicon devices. The case can be fixed to the structure by means of 6 screws to achieve robustness against vibrations, and proper thermal conductivity.

The SGBC2800X series is equipped with a differential mode filter and doesn't need an additional differential mode filter cell outside the module.

The design documentation includes worst case, part stress analysis, FMEA and reliability prediction. Full manufacturing data package can be delivered together with the hardware.



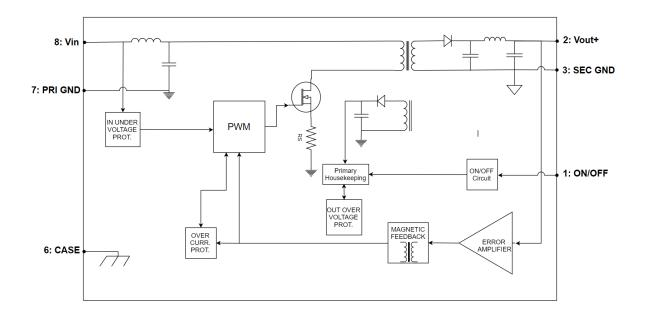


### **Features**

- Input voltage 19V-40V
- Input fault tolerance 70V
- Operating temperature range: -40°C ÷ +75°C (15W @75°C, within ECSS-Q.ST-30-11C derating rules)
- ON/OFF capability
- Input under-voltage protection with activation hysteresis
- Output over-voltage latching protection
- Over voltage protection status
- Overpower/short circuit protection
- Radiation tolerance<sup>1</sup>:
  - o TID: 50Krad
  - SEE LET 62 MeV-cm2/mg
- Magnetic coupled feedback
- Integrated Differential Mode Filter
- External frequency synchronization
- Export restriction free



## **Block diagram**





## **Electrical characteristics and performances**

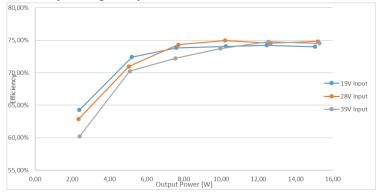
Performances in the range -40°C ÷ +75°C, input voltage 28V, full load; unless otherwise specified.

		SGBC2805S			
Parameter	Description	Min	Тур	Max	Unit
Input Section					
Operating input voltage	perating input voltage ECSS-Q-ST-30-11C compliant		28	40	V
Fault input voltage tolerance	Continuous	-	-	70	V
Under voltage lockout	ON threshold	15.8	16.0	16.2	V
	OFF threshold	14.4	14.7	15.0	V
Ripple current			3	5	mApp
No load current On condition no load   connected @25°C		-	37	-	mA
OFF condition current		-	2	3	mA
Output Section					
Voltage positive output	-40°C ÷ +75°C	4.92	5.00	5.08	V
Power	-40°C ÷ +75°C (ECSS-Q-ST-30- 11C compliant) -40°C ÷ +75°C (ECSS-Q-ST-30-	0	-	15	W
Current positive output	11C compliant)	0	-	3	А
Current negative output	-40°C ÷ +75°C (ECSS-Q-ST-30- 11C compliant)		N/A		А
Ripple voltage	Switching frequency	-	15	30	mVpp
Spikes	High frequency	-	-	100	mVpp
Line regulation	19V to 40V input	-	1	5	mV
Load regulation	· · · · · · · · · · · · · · · · · · ·		mV		
Load step positive output	Half to full load	-	75	100	mV
	Recovery time	-	300	400	μsec
Start up overshot pos. out.	0V to 28V	-	5	50	mV
Start up rise time	0V to nominal output voltage	-	20	25	msec
Functions					
	OFF (PIN 1 grounded to PRI_GND) ON	0 - 1.5 V Open collector or		V	
Inhibit	(high impedance on PIN1)	unconnected			
Overvoltage Protection	Activation above nominal output voltage	115	120	125	%

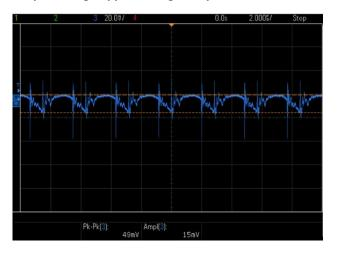


	SGBC2805S				
Parameter	Description	Min	Тур	Max	Unit
Over voltage Error status	Normal operation: 0V (PRI_GND)	OV tripped: 9.5V to11V			
Other data					
Efficiency	@ 25°C		75		%
Capacitive load (per output)		-	-	300	μF
Switching frequency	Fix frequency	350	-	400	kHz
Storage temperature		-55	-	125	°C
Soldering temperature		-	-	300	°C
Weight		-	-	180	g

#### Efficiency 5V single output



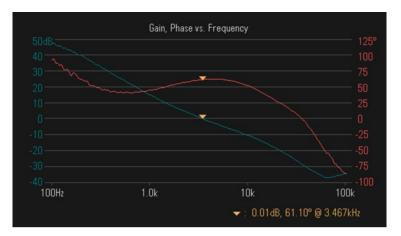
#### Output voltage ripple 5V single output 3A

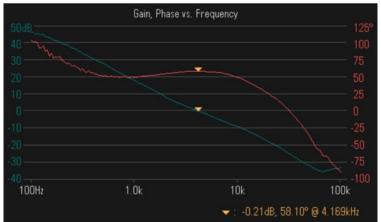


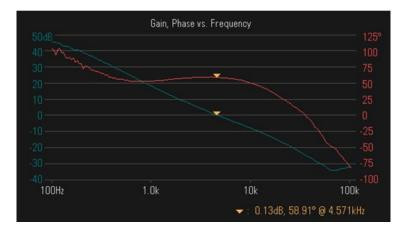


## **Stability**

#### Stability 28V input @ 5W, 10W and 15W output



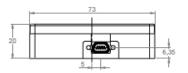


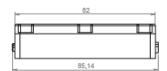


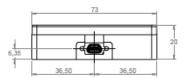
© Arc Power GmbH, Switzerland www.arc-power.com

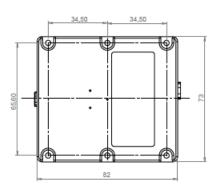


## Case and pin out







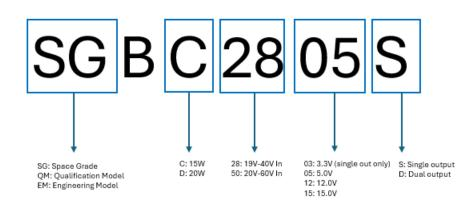


J01	340102902B 9SFR136A	Description	
1	Vin	Input bus voltage	
2	NC		
3	OV_Status	0V= OV not tripped; 10V-to 11V= OV tripped	
4	ON_OFF CMD	OFF= grounded to PRI_GND; ON=not connected or high impedance	
5	PRI_GND	Primary Power Return	
6	Vin	Input bus voltage	
7	NC		
8	SYNC	Frequency synchronization input (referred to PRI_GND)	
9	PRI_GND	Primary Power Return	

J02	340102902B 9PFR136A	Description
1	SEC_GND	Secondary Ground
2	SEC_GND	Secondary Ground
3	-Pout (or NC is case of single output)	Cross-regulated negative output
4	Pout	Regulated positive output
5	Pout	Regulated positive output
6	SEC_GND	Secondary Ground
7	SEC_GND	Secondary Ground
8	-Pout (or NC is case of single output)	Cross-regulated negative output
9	Pout	Regulated positive output



## **Ordering information:**



For customization of the product (input voltage range, output voltages, etc.), or additional information please contact <u>info@arc-power.com</u>.